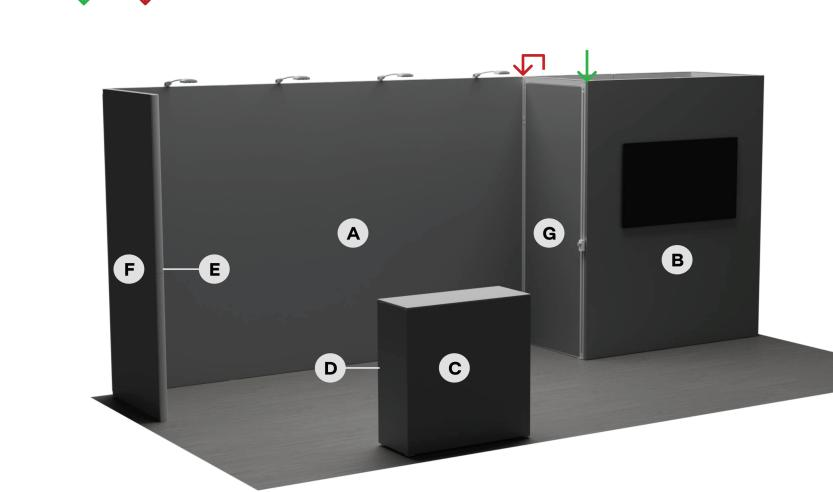

## 20 Foot Kit G-209

## QUARTER SCALE TEMPLATE

Graphic Start Graphic End (Left Side) (Right Side)





## DELETE THIS LAYER BEFORE SAVING

FILE PREPARATION GUIDELINES

We recommend building art in this template
If building art in this template, the color space of this template should match the color space of your art (if art is RGB, make sure template is RGB, etc.)
All art elements (raster/vector) should use the same color space
Recommended color spaces are GRACoL 2013 (CMYK) and sRGB
Design art to the BLEED size listed (which is also the size of this artboard)
Resolution of raster art/images should be no less than 100 ppi AT FULL SIZE
All text elements should be converted to outlines
All raster images should be embedded
Colors should be applied as process colors and not spot colors

• Turn off the TEMPLATE layer prior to saving your print file for upload

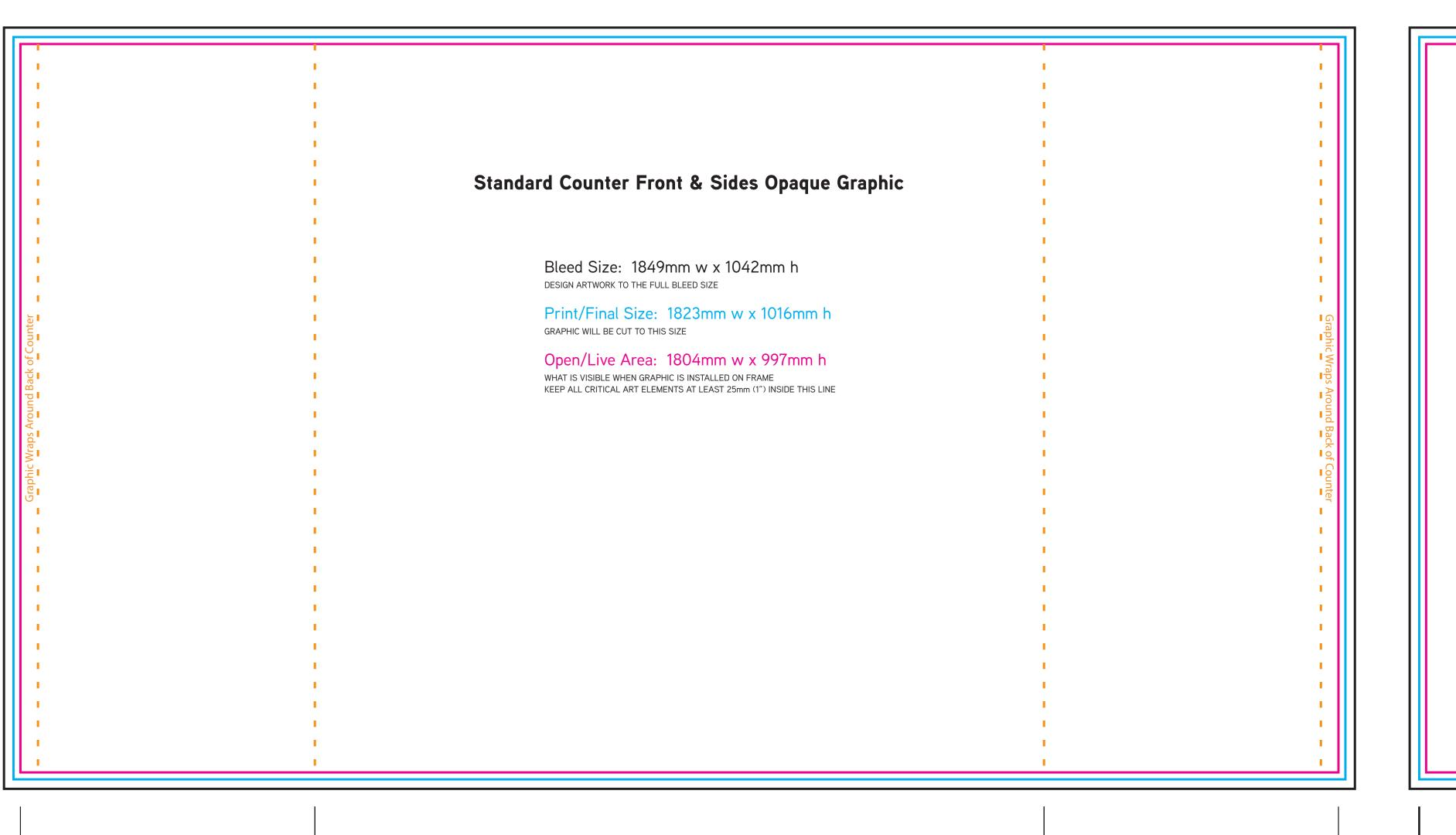
IMPORTANT!

REMOVE ALL GUIDES BEFORE SAVING ART FILE(S)

We are not responsible for printed guide lines. You MUST remove these marks before you save the art file or they WILL print on your final product.

## 1-Panel-2.4m-EX2 Opaque Graphic 4-Panel-2.4m-EX2 Opaque Graphic 1-Panel-2.4m-EX2 Opaque Graphic Door-2.3m-EX2 Opaque Graphic 1x2 Storage Room 3-Side-2.4m EX2 Opaque Graphic Bleed Size: 3847mm w x 2443mm h Bleed Size: 1003mm w x 2443mm h Bleed Size: 1003mm w x 2443mm h Bleed Size: 888mm w x 2382mm h DESIGN ARTWORK TO THE FULL BLEED SIZE Print/Final Size: 3821mm w x 2417mm h Print/Final Size: 977mm w x 2417mm h Print/Final Size: 977mm w x 2417mm h Print/Final Size: 5011mm w x 2417mm h Print/Final Size: 862mm w x 2356mm h GRAPHIC WILL BE CUT TO THIS SIZE Open/Live Area: 958mm w x 2398mm h Open/Live Area: 3802mm w x 2398mm h Open/Live Area: 958mm w x 2398mm h Open/Live Area: 4992mm w x 2398mm h Open/Live Area: 843mm w x 2337mm h Approximate size of 55" Monitor. Monitor sizes may vary. WHAT IS VISIBLE WHEN GRAPHIC IS INSTALLED ON FRAME KEEP ALL CRITICAL ART ELEMENTS AT LEAST 25mm (1") INSIDE THIS LINE WHAT IS VISIBLE WHEN GRAPHIC IS INSTALLED ON FRAME WHAT IS VISIBLE WHEN GRAPHIC IS INSTALLED ON FRAME WHAT IS VISIBLE WHEN GRAPHIC IS INSTALLED ON FRAME KEEP ALL CRITICAL ART ELEMENTS AT LEAST 25mm (1") INSIDE THIS LINE KEEP ALL CRITICAL ART ELEMENTS AT LEAST 25mm (1") INSIDE THIS LINE KEEP ALL CRITICAL ART ELEMENTS AT LEAST 25mm (1") INSIDE THIS LINE Storage Room Back

Graphic F Graphic B (Closet Front) Graphic B (Closet Right) Graphic B (Closet Right) Graphic B (Closet Right) Graphic B (Closet Back)



ohic C Grap ter Left) (Counte

C Grap ont) (Counte

Graphic C (Counter Right)

Open/Live Area: 946mm w x 997mm h

Wint is visited with a district in the morning is internated to internate to internate

Graphic D (Counter Back)

Standard Counter Zipper Back Opaque Graphic

Bleed Size: 991mm w x 1042mm h DESIGN ARTWORK TO THE FULL BLEED SIZE

Print/Final Size: 965mm w x 1016mm h GRAPHIC WILL BE CUT TO THIS SIZE